

Series DS2

Cat No DS2 - 01 - 09

COMPACT VALVE - G1/2

Features

- Suitable for manifold mounting
- ☐ Mounting provision for individual unit
- Compact size
- Manual override
- Wide range of manifolds available
- Wide range of coil voltages



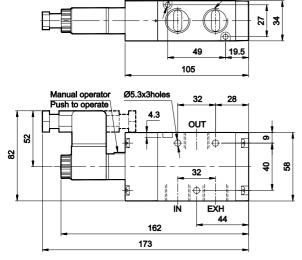
Technical Specifications

Model	DS2	
Туре	3/2, 5/2, 5/3	
Design	Spool type	
Port Size	Inlet, Outlet, Exhaust - G1/2, External pilot - G1/8	
Medium	Compressed air - Dry, filtered, lubricated	
Working Pressure range	2 - 10 bar	
External pilot pressure (ER model)	2 - 4 bar	
Recommended oil for lubrication	ISO VG32 (Servo system 32)	
Ambient / Medium temperature	5° - 60° C	
Flow [®]	3500 lts/min	
Materials of construction	Aluminium, Nitrile, Brass, Acetal, PBT, Zinc	
Electrical		
Coil width	22 mm	
\/oltogo (\/) : 100/	AC (50 Hz) - 24, 48, 110, 220	
Voltage (V) ± 10%	DC - 12, 24, 48, 110	
Power consumption	AC - 6 VA, DC - 5 W	
Duty cycle	Continuous	
Class of insulation	Class F	
Type of coil protection	IP65	

[@] Inlet pressure 6 bar, and pressure drop 1 bar

3 / 2 Single Solenoid pilot operated valve with spring return

Ø4.3 x 2holes G1/2





1 - Inlet, 2 - Outlet, 3 - Exhaust

Ordering No*	DS237SR63	DS247SR63
Туре	Normally open	Normally closed
Symbol	ZI≥ 13	2 13

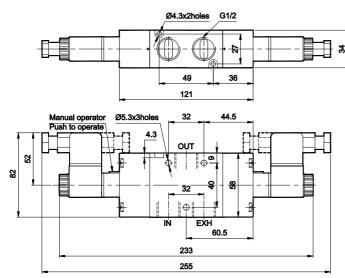
^{*} For ordering No, voltage to be added. Refer page no. 2.3.27



Series DS2

Cat No DS2 - 01 - 09

3 / 2 Double solenoid pilot operated valve

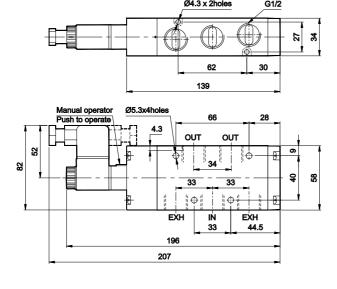




1 - Inlet, 2 - Outlet, 3 - Exhaust

Ordering No*	DS237SS63	DS247SS63
Туре	Normally open	Normally closed
Symbol	ZIE 13	2 2 13

5 / 2 Single solenoid pilot operated valve with spring return





1 - Inlet, 2,4 - Outlet, 3,5 - Exhaust

Ordering No*	DS257SR63	
Symbol	4 2 513	

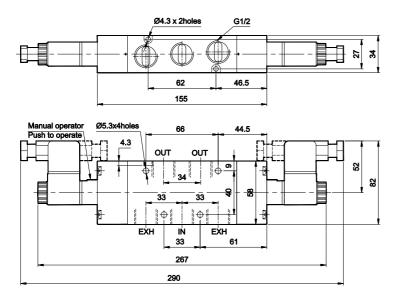
^{*} For ordering No, voltage to be added. Refer page no. 2.3.27



Series DS2

Cat No DS2 - 01 - 09

5 / 2 Double solenoid pilot operated valve

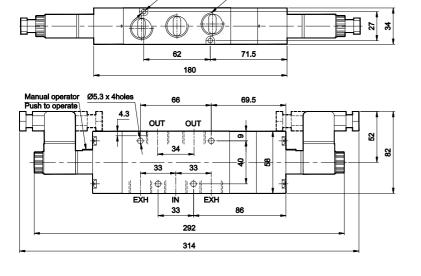




1 - Inlet, 2,4 - Outlet, 3,5 - Exhaust

Ordering No*	DS257SS63	
Symbol	4 2 ZE 313	

5 / 3 Double solenoid pilot operated valve with spring centered





1 - Inlet, 2,4 - Outlet, 3,5 - Exhaust

Ordering No*	DS267SC63	DS277SC63	DS287SC63
Туре	Blocked	Exhausted	Energised
Symbol	4 2 1 1 1 1 1 1 1 1 1 1 1 1 1 1 1 1 1 1 1	4 2 2 513	4 2 2513 513

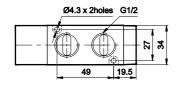
^{*} For ordering No, voltage to be added. Refer page no. 2.3.27

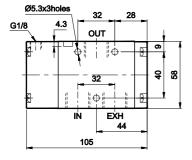


Series DS2

Cat No DS2 - 01 - 09

3 / 2 Single External pilot operated valve with spring return



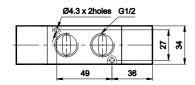


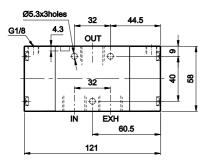


1 - Inlet, 2 - Outlet, 3 - Exhaust 14 - External pilot

Ordering No	DS237ER63	DS247ER63
Туре	Normally open	Normally closed
Symbol	14 E W	14 E W

3 / 2 Double External pilot operated valve



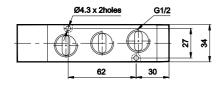


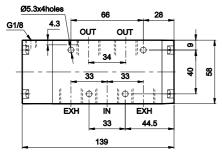


1 - Inlet, 2 - Outlet, 3 - Exhaust 14,12 - External pilot

Ordering No	DS237EE63	DS247EE63
Туре	Normally open	Normally closed
Symbol	14 12 11 2 12 13	14 2 12 13

5 / 2 Single External pilot operated valve with spring return







1 - Inlet, 2,4 - Outlet, 3,5 - Exhaust, 14 - External pilot

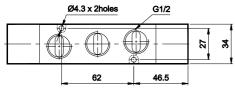
Ordering No	DS257ER63
Symbol	14-12-14-15-14-15-14-15-14-15-14-15-14-15-14-15-14-15-14-15-14-15-14-15-14-15-14-15-14-15-14-15-14-15-14-15-14

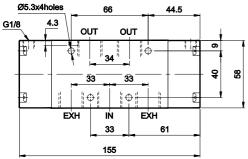


Series DS2

Cat No DS2 - 01 - 09

5 / 2 Double External pilot operated valve





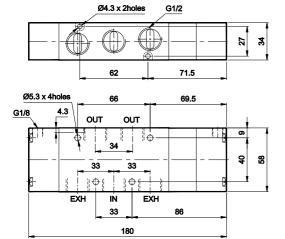


1 - Inlet, 2,4 - Outlet,

3,5 - Exhaust, 14,12 - External pilot

Ordering No	DS257EE63
Symbol	14 2 12 513

5 / 3 Double External pilot operated valve with spring centered





1 - Inlet, 2,4 - Outlet, 3,5 - Exhaust, 14,12 - External pilot

Ordering No	DS267EC63	DS277EC63	DS287EC63
Туре	Blocked	Exhausted	Energised
Symbol	14 2 14 2 14 2 112 12	14 513	4 2 14 2 12 513

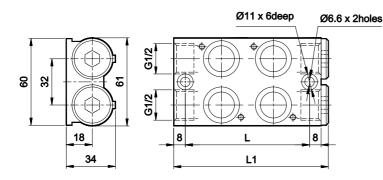


Series DS2

Cat No DS2 - 01 - 09

MANIFOLDS FOR COMPACT VALVE

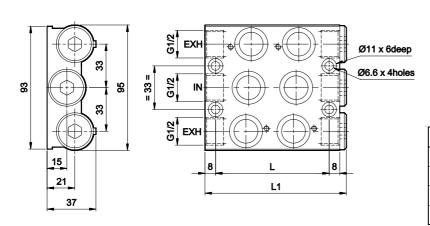
Manifold - Type M051 (for 3/2 valves)





For mounting	L	L1	Ordering no
2 valves	86	107	M0510602
4 valves	158	179	M0510604
6 valves	230	251	M0510606
8 valves	302	323	M0510608

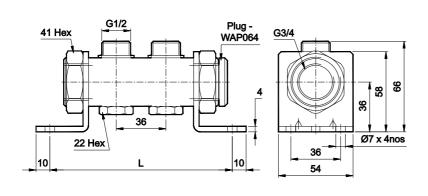
Manifold - Type M003 (for 5/2, 5/3 valves)





For mounting	L	L1	Ordering no
2 valves	86	107	M0030602
4 valves	158	179	M0030604
6 valves	230	251	M0030606
8 valves	302	323	M0030608

Manifold - Type M004 (for 3/2, 5/2, 5/3 valves)





For mounting	L	Ordering No
2 valves	132	M0040402
4 valves	204	M0040404
6 valves	276	M0040406
8 valves	348	M0040408

Note: While mounting 3/2 compact valves in M004 type manifold, use only ASC0163, ASR0163 silencers

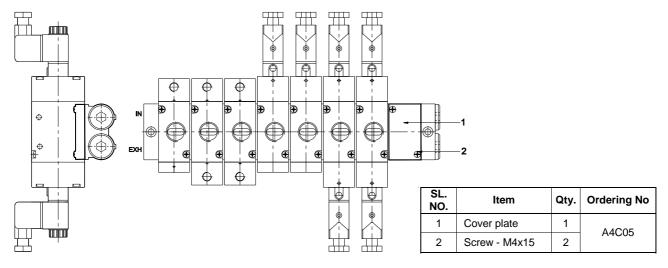


Series DS2

Cat No DS2 - 01 - 09

ACCESSORIES FOR COMPACT VALVE

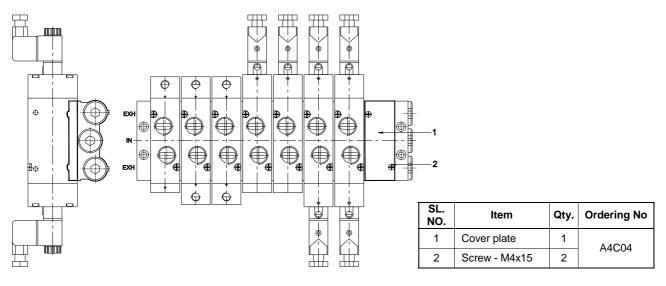
Cover plate assembly for Manifold Type M051



Application:

The cover plate assembly can be used to plug the unutilised position in a manifold. For eg., if it is required to mount only 7 valves on manifold no. M0510608, the eighth position can be plugged and made dummy using a cover plate assembly. (refer picture above)

Cover plate assembly for Manifold Type M003



Application:

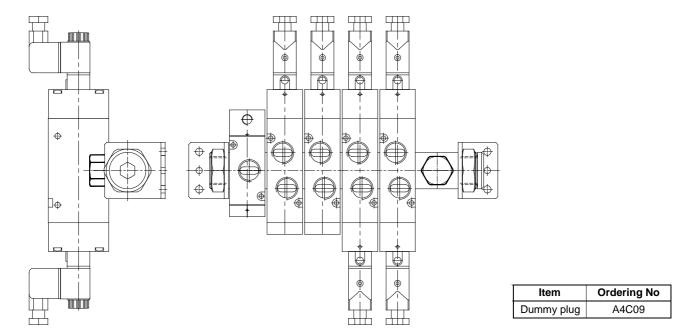
The cover plate assembly can be used to plug the unutilised position in a manifold. For eg., if it is required to mount only 7 valves on manifold no. M0030608, the eighth position can be plugged and made dummy using a cover plate assembly. (refer picture above)



Series DS2

Cat No DS2 - 01 - 09

Dummy plug for Manifold Type M004



Application:

This dummy plug can be used to plug the unutilised position in a manifold. For eg., if it is required to mount only 5 valves on manifold no. M0040406, the sixth position can be plugged and made dummy using a dummy plug. (refer picture above)



Series DS2

Cat No DS2 - 01 - 09

How to order

1. Solenoid valve + "Connectors without LED"

While ordering Solenoid operated valves, please mention the suffix given below along with the model number to indicate the required voltage

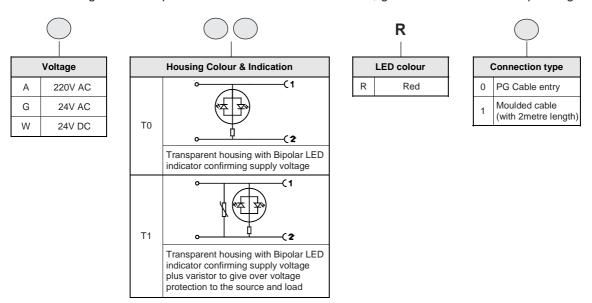
Α	220V AC	Q	110V D C
В	110V AC	S	48V D C
D	48V AC	W	24V D C
G	24V AC	R	12V D C

Example

- a. The ordering no. for 3/2 NC Single solenoid valve, 24V D.C coil with PG cable is DS247SR63-W
- b. The ordering no. for 3/2 NC Single solenoid valve, 24V D.C coil with Moulded cable is DS247SR63-W1

2. Solenoid valve + " Connectors with LED "

While ordering Solenoid operated valves with LED connectors, given below in the corresponding tables.



Example

The Ordering no for 3/2 NC Single solenoid valve (1/2"), 24V DC, connectors with LED of Transparent colour housing with Bipolar LED and varistor, Red colour LED with moulded cable: **DS247SR63-WT1R1**

Coil spare ordering no.

Coil (without connector)	Ordering no.		
Voltage	AC	DC	
220	AC23A	- NA -	
110	AC23B	DC24Q	
48	AC23D	DC24S	
24	AC23G	DC24W	
12	- NA -	DC24R	