

### Series DS2

Cat No DS2 - 01 - 07

### **COMPACT VALVE - G1/8**

#### **Features**

- □ Suitable for manifold mounting
- ☐ Mounting provision for individual unit
- Compact size
- Manual override
- □ Wide range of manifolds available
- Wide range of coil voltages

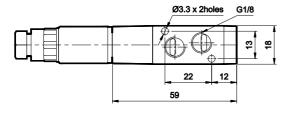


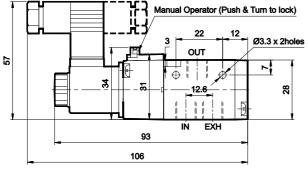
### **Technical Specifications**

Model	DS2	
Туре	3/2, 5/2, 5/3	
Design	Spool type	
Port Size	Inlet, Outlet, Exhaust - G1/8, External pilot - M5	
Medium	Compressed air - Dry, filtered, lubricated	
Working Pressure range	2 - 8 bar	
External pilot pressure (ER model)	2 - 4 bar	
Recommended oil for lubrication	ISO VG32 (Servo system 32)	
Ambient / Medium temperature	5° - 60° C	
Flow <sup>®</sup>	450 lts/min	
Materials of construction	Aluminium, Nitrile, Brass, Acetal, PBT, Zinc	
Electrical		
Coil width	17 mm	
Voltage (V) ± 10%	AC ( 50 Hz ) - 24, 48, 110, 220	
Voltage (V) ± 10 /6	DC - 12, 24, 48, 110	
Power consumption	AC - 3.6 VA, DC - 2.5 W	
Duty cycle	Continuous	
Class of insulation	Class F	
Type of coil protection	IP65	

<sup>@</sup> Inlet pressure 6 bar, and pressure drop 1 bar

### 3 / 2 Single Solenoid pilot operated valve with spring return







Ordering No*	DS234SR60	DS244SR60
Туре	Normally open	Normally closed
Symbol	13 × 13	ZD 2 13

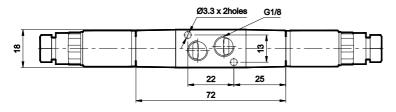
<sup>\*</sup> For ordering No, voltage to be added. Refer page no. 2.3.9

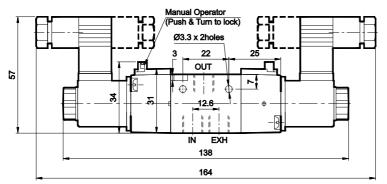


### Series DS2

Cat No DS2 - 01 - 07

# 3 / 2 Double solenoid pilot operated valve



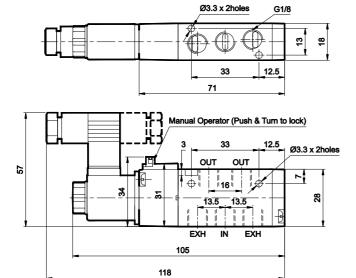




1 - Inlet, 2 - Outlet, 3 - Exhaust

Ordering No*	DS234SS60	DS244SS60
Туре	Normally open	Normally closed
Symbol		ZIE   2   2   2   2   2   2   2   2   2

## 5 / 2 Single solenoid pilot operated valve with spring return





1 - Inlet, 2,4 - Outlet, 3,5 - Exhaust

Ordering No*	DS254SR60
Symbol	4 2 513

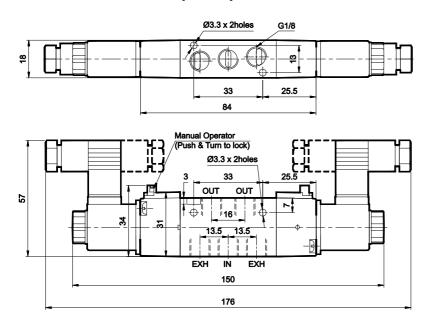
<sup>\*</sup> For ordering No, voltage to be added. Refer page no. 2.3.9



Series DS2

Cat No DS2 - 01 - 07

## 5 / 2 Double solenoid pilot operated valve



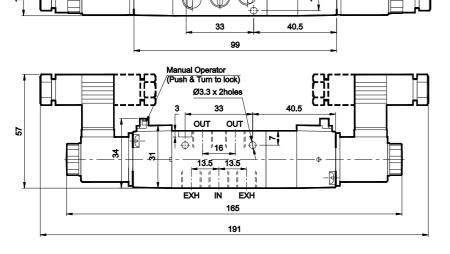


1 - Inlet, 2,4 - Outlet, 3,5 - Exhaust

Ordering No*	DS254SS60
Symbol	4 2 ZIE 13

### 5 / 3 Double solenoid pilot operated valve with spring centered

Ø3.3 x 2holes





1 - Inlet, 2,4 - Outlet, 3,5 - Exhaust

Ordering No*	DS264SC60	DS274SC60	DS284SC60
Туре	Blocked	Exhausted	Energised
Symbol	4 2 75 7 7 7 7 7 7 7 7 7 7 7 7 7 7 7 7 7 7	4 2 75 113	4 2 2 513

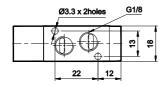
<sup>\*</sup> For ordering No, voltage to be added. Refer page no. 2.3.9

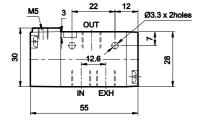


### Series DS2

Cat No DS2 - 01 - 07

# 3 / 2 Single External pilot operated valve with spring return



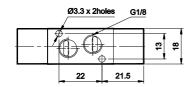


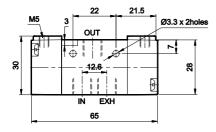


1 - Inlet,	2 - Outlet,	3 - Exhaust	14 - External pilot
------------	-------------	-------------	---------------------

Ordering No	DS234ER60	DS244ER60
Туре	Normally open	Normally closed
Symbol	14 E W	14 Þ

### 3 / 2 Double External pilot operated valve



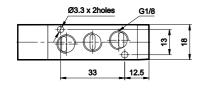


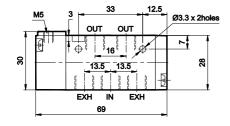


1 - Inlet, 2 - Outlet, 3 - Exhaust 14,12 - External pilot

Ordering No	DS234EE60	DS244EE60
Туре	Normally open	Normally closed
Symbol	14 <b>E</b> 12	14 <b>2</b> 12

## 5 / 2 Single External pilot operated valve with spring return







1 - Inlet, 2,4 - Outlet, 3,5 - Exhaust, 14 - External pilot

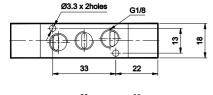
Ordering No	DS254ER60
Symbol	14 2 14 2 513

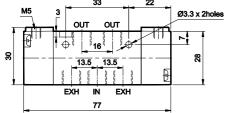


Series DS2

Cat No DS2 - 01 - 07

# 5 / 2 Double External pilot operated valve





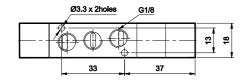


1 - Inlet, 2,4 - Outlet, 3,5 - Exhaust,

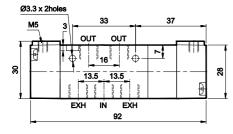
14,12 - External pilot

Ordering No	DS254EE60
Symbol	14-12 14-12 513

# 5 / 3 Double External pilot operated valve with spring centered







Orderin	a No	DS	264EC60	DS27/EC60	
1 - Inlet,	2,4 -	Outlet,	3,5 - Exhaust	, 14,12 - External pi	lot

Ordering No	DS264EC60	DS274EC60	DS284EC60
Type	Blocked	Exhausted	Energised
Symbol	4 2 14 2 12 513	4 2 14 2 12 513	14 <b>2</b> 12 513

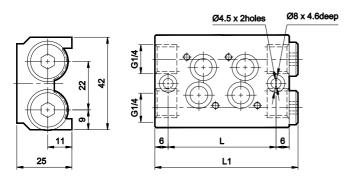


Series DS2

Cat No DS2 - 01 - 07

### MANIFOLDS FOR COMPACT VALVE

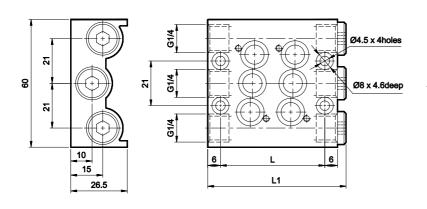
## Manifold - Type M051 (for 3/2 valves)





For mounting	L	L1	Ordering no
2 valves	49	65	M0510102
4 valves	87	103	M0510104
6 valves	125	141	M0510106
8 valves	163	179	M0510108

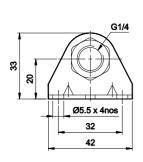
## Manifold - Type M003 (for 5/2, 5/3 valves)

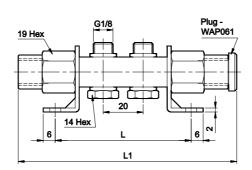




For mounting	L	L1	Ordering no
2 valves	49	65	M0030102
4 valves	87	103	M0030104
6 valves	125	141	M0030106
8 valves	163	179	M0030108

## Manifold - Type M004 (for 3/2, 5/2, 5/3 valves)







For mounting	L	L1	Ordering No
2 valves	68	114	M0040102
4 valves	108	154	M0040104
6 valves	148	194	M0040106
8 valves	188	234	M0040108

Note: While mounting compact valves in M004 type manifold, use only AS0160 silencers

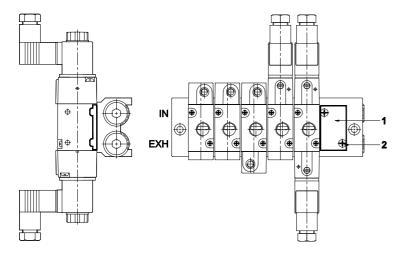


Series DS2

Cat No DS2 - 01 - 07

#### ACCESSORIES FOR COMPACT VALVE

### Cover plate assembly for Manifold Type M051

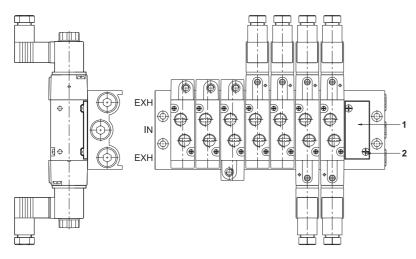


SL NO	Item	Qty	Ordering No	
1	Cover plate	1	A 4C07	
2	Screw - M3x8	2	A4C07	

#### Application:

The cover plate assembly can be used to plug the unutilised position in a manifold. For eg., if it is required to mount only 5 valves on manifold no. M0510106, the sixth position can be plugged and made dummy using a cover plate assembly. (refer picture above)

### Cover plate assembly for Manifold Type M003



SL NO	Item	Qty	Ordering No	
1	Cover plate	1	- A4C06	
2	Screw - M3x8	2		

#### Application:

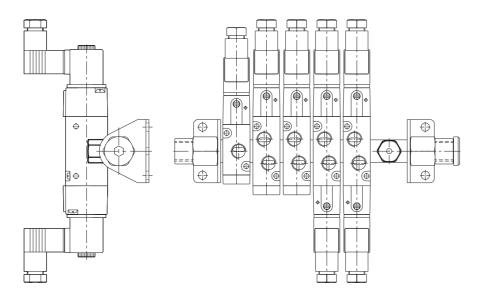
The cover plate assembly can be used to plug the unutilised position in a manifold. For eg., if it is required to mount only 7 valves on manifold no. M0030108, the eighth position can be plugged and made dummy using a cover plate assembly. (refer picture above)



### Series DS2

Cat No DS2 - 01 - 07

# **Dummy plug for Manifold Type M004**



Item	Ordering No.	
Dummy plug	A4C08	

### Application:

This dummy plug can be used to plug the unutilised position in a manifold. For eg., if it is required to mount only 5 valves on manifold no. M0040106, the sixth position can be plugged and made dummy using a dummy plug. (refer picture above)



#### Series DS2

Cat No DS2 - 01 - 07

#### How to order

#### 1. Solenoid valve + "Connectors without LED"

While ordering Solenoid operated valves, please mention the suffix given below along with the model number to indicate the required voltage

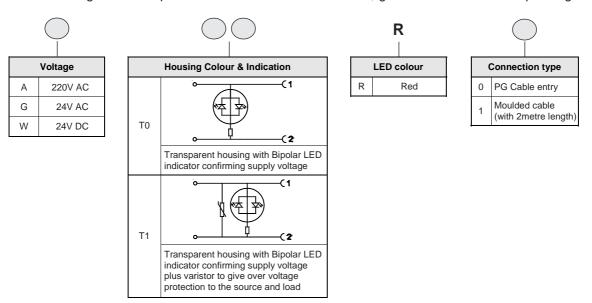
Α	220V AC	Q	110V D C
В	110V AC	S	48V D C
D	48V AC	W	24V D C
G	24V AC	R	12V D C

#### **Example**

- a. The ordering no. for 3/2 NC Single solenoid valve, 24V D.C coil with PG cable is DS244SR60-W
- b. The ordering no. for 3/2 NC Single solenoid valve, 24V D.C coil with Moulded cable is DS244SR60-W1

#### 2. Solenoid valve + " Connectors with LED "

While ordering Solenoid operated valves with LED connectors, given below in the corresponding tables.



#### **Example**

The Ordering no for 3/2 NC Single solenoid valve (1/8"), 24V DC, connectors with LED of Transparent colour housing with Bipolar LED and varistor, Red colour LED with moulded cable: **DS244SR60-WT1R1** 

#### Coil spare ordering no.

Coil ( without connector )	Ordering no.		
Voltage	AC	DC	
220	AC34A	- NA -	
110	AC34B	DC36Q	
48	AC34D	DC36S	
24	AC34G	DC36W	
12	- NA -	DC36R	