

Series DS2

Cat No DS2 - 01 - 08

COMPACT VALVE - G1/4

Features

- Suitable for manifold mounting
- ☐ Mounting provision for individual unit
- Compact size
- Manual override
- □ Wide range of manifolds available
- Wide range of coil voltages



Important

To prevent malfunctioning of the valve while operating the manual override (or) while operating the solenoid coil, ensure to have a minimum air supply of 1200 lpm to the valve through a tube of minimum Ø8 outer diameter (with minimum Ø5.5 internal diameter)

Technical Specification

Model	DS2		
Туре	3/2 5/2 & 5/3		
Design	Spool type		
Port Size	Inlet, Outlet, Exhaust - G1/4, Inlet, Outlet - G1/4, External pilot - G1/8 Exhaust, External pilot - G		
Medium	Compressed air, f	filtered, lubricated	
Working Pressure range	2 - 10 bar		
External pilot pressure (ER model)	2 - 4 bar		
Recommended oil for lubrication	ISO VG32 (Servo system 32)		
Ambient / Medium temperature	5° - 60° C		
Flow [®]	1200 lts/min		
Materials of construction	Aluminium, Nitrile, Brass, Acetal, PBT, Zinc		
Electrical			
Coil width	22 mm		
Voltage (V) + 109/	AC (50 Hz) - 24, 48, 110, 220		
Voltage (V) ± 10%	DC - 12, 2	4, 48, 110	
Power consumption	AC - 6 VA, DC - 5 W		
Duty cycle	Continuous		
Class of insulation	Class F		
Type of coil protection	IP65		

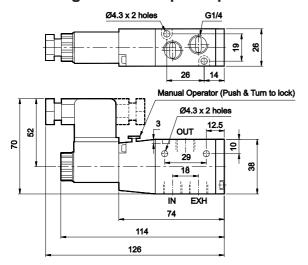
[@] Inlet pressure 6 bar, and pressure drop 1 bar



Series DS2

Cat No DS2 - 01 - 08

3 / 2 Single Solenoid pilot operated valve with spring return

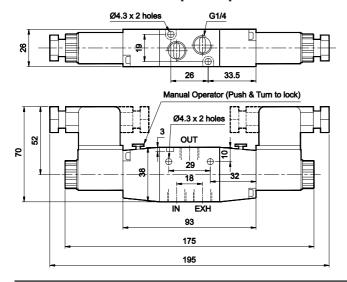




1 - Inlet, 2 - Outlet, 3 - Exhaust

Ordering No*	DS235SR61	DS245SR61	
Туре	Normally open	Normally closed	
Symbol	2 13	2 13	

3 / 2 Double solenoid pilot operated valve

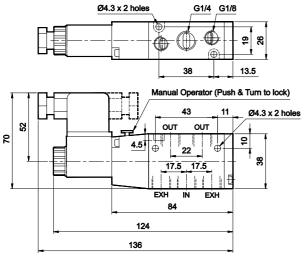





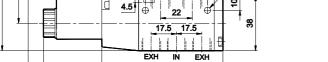
1 - Inlet, 2 - Outlet, 3 - Exhaust

Ordering No*	DS235SS61	DS245SS61	
Туре	Normally open	Normally closed	
Symbol	∠ ∠ ∠ ∠ ∠ ∠ ∠ ∠ ∠ ∠	∠	

5 / 2 Single solenoid pilot operated valve with spring return









1 - Inlet, 2,4 - Outlet, 3,5 - Exhau

Ordering No*	DS255SR61	
Symbol	4 2 513	

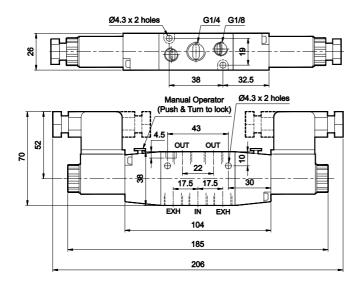
^{*} For ordering No, voltage to be added. Refer page no. 2.3.18



Series DS2

Cat No DS2 - 01 - 08

5 / 2 Double solenoid pilot operated valve

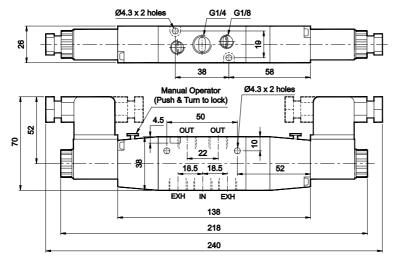




1 - Inlet, 2,4 - Outlet, 3,5 - Exhaust

Ordering No* DS255SS61	
Symbol	4 2 ZD 313

5 / 3 Double solenoid pilot operated valve with spring centered





1 - Inlet, 2,4 - Outlet, 3,5 - Exhaust

Ordering No*	DS265SC61	DS275SC61	DS285SC61
Туре	Blocked	Exhausted	Energised
Symbol	4 2 111 513	4 2 513	4 2 513

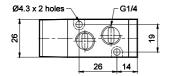
^{*} For ordering No, voltage to be added. Refer page no. 2.3.18

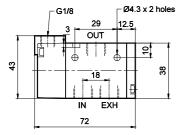


Series DS2

Cat No DS2 - 01 - 08

3 / 2 Single External pilot operated valve with spring return



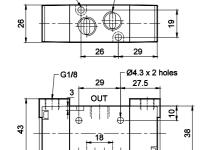




1 - Inlet, 2 - Outlet, 3 - Exhaust 14 - External pilot

Ordering No	DS235ER61	DS245ER61
Туре	Normally open	Normally closed
Symbol	14 E W	14 E W

3 / 2 Double External pilot operated valve



EXH 87

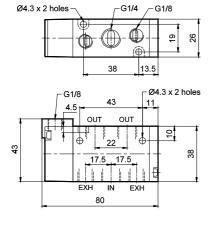
Ø4.3 x 2 holes



3 - Exhaust 14,12 - External pilot 1 - Inlet, 2 - Outlet,

Ordering No	DS235EE61	DS245EE61
Туре	Normally open	Normally closed
Symbol	14 E 12	14 2 12

5 / 2 Single External pilot operated valve with spring return





1 - Inlet, 2,4 - Outlet, 3,5 - Exhaust,

14 - External pilot

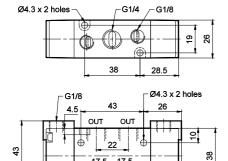
Ordering No	DS255ER61
Symbol	14 2 14 2 513



Series DS2

Cat No DS2 - 01 - 08

5 / 2 Double External pilot operated valve



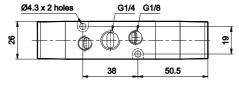
98



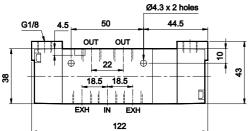
1 - Inlet, 2,4 - Outlet, 3,5 - Exhaust, 14,12 - External pilot

Ordering No	No DS255EE61	
Symbol	14 2 12 513	

5 / 3 Double External pilot operated valve with spring centered



EXH





1 - Inlet, 2,4 - Outlet, 3,5 - Exhaust, 14,12 - External pilot

Ordering No	DS265EC61	DS275EC61	DS285EC61
Туре	Blocked	Exhausted	Energised
Symbol	14 2 14 2 11 11 11 12 12 513	14 2 12 513	4 2 14 2 1 12 513

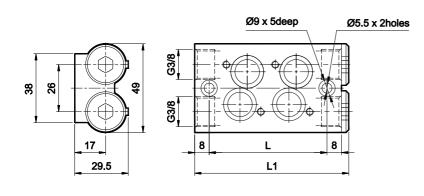


Series DS2

Cat No DS2 - 01 - 08

MANIFOLDS FOR COMPACT VALVE

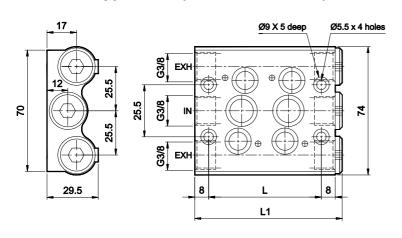
Manifold - Type M051 (for 3/2 valves)





For mounting	L	L1	Ordering No
2 valves	65	85	M0510202
4 valves	119	139	M0510204
6 valves	173	193	M0510206
8 valves	227	247	M0510208

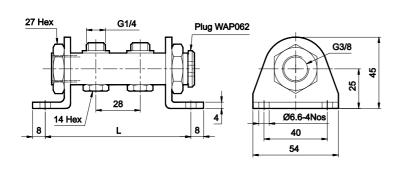
Manifold - Type M003 (for 5/2, 5/3 valves)





For mounting	L	L1	Ordering No
2 valves	65	85	M0030202
4 valves	119	139	M0030204
6 valves	173	193	M0030206
8 valves	227	247	M0030208

Manifold - Type M004 (for 3/2, 5/2, 5/3 valves)





For mounting	L	Ordering No
2 valves	92	M0040202
4 valves	148	M0040204
6 valves	204	M0040206
8 valves	260	M0040208

Note : While mounting 3/2 compact valves in M004 type manifold, use only AS0161 silencers

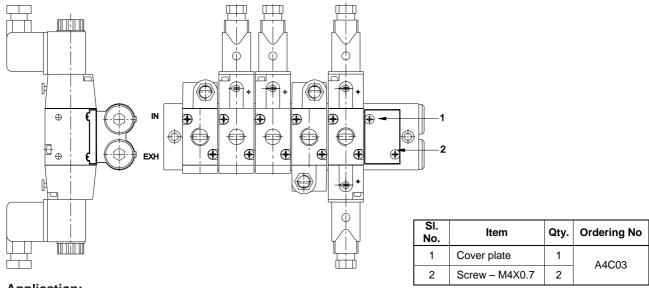


Series DS2

Cat No DS2 - 01 - 08

ACCESSORIES FOR COMPACT VALVE

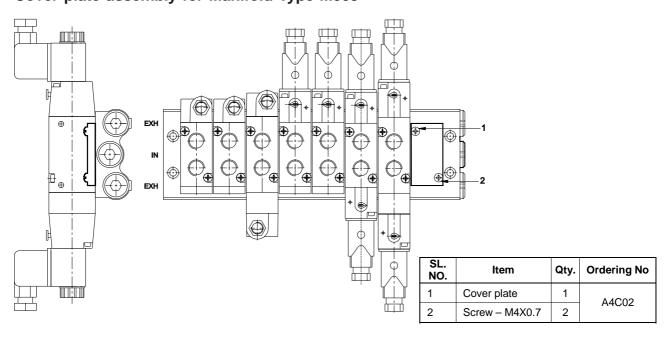
Cover plate assembly for Manifold Type M051



Application:

The cover plate assembly can be used to plug the unutilised position in a manifold. For eg., if it is required to mount only 5 valves on manifold no. M0510206, the sixth position can be plugged and made dummy using a cover plate assembly. (refer picture above)

Cover plate assembly for Manifold Type M003



Application:

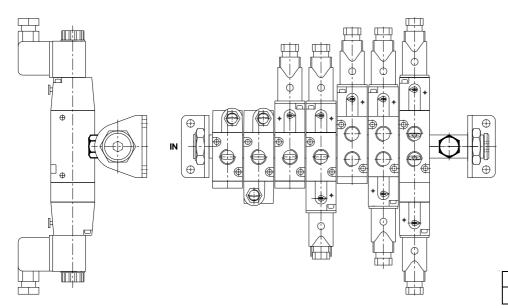
The cover plate assembly can be used to plug the unutilised position in a manifold. For eg., if it is required to mount only 7 valves on manifold no. M0030208, the eighth position can be plugged and made dummy using a cover plate assembly. (refer picture above)



Series DS2

Cat No DS2 - 01 - 08

Dummy plug for Manifold Type M004



Item	Ordering No	
Dummy plug	A4C01	

Application:

This dummy plug can be used to plug the unutilised position in a manifold. For eg., if it is required to mount only 7 valves on manifold no. M0040208, the eighth position can be plugged and made dummy using a dummy plug. (refer picture above)



Series DS2

Cat No DS2 - 01 - 08

How to order

1. Solenoid valve + " Connectors without LED "

While ordering Solenoid operated valves, please mention the suffix given below along with the model number to indicate the required voltage

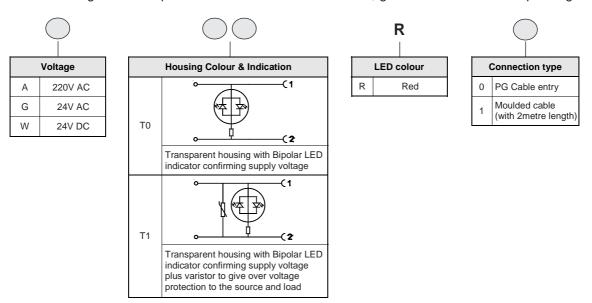
Α	220V AC	Q	110V D C
В	110V AC	S	48V D C
D	48V AC	W	24V D C
G	24V AC	R	12V D.C

Example

- a. The ordering no. for 3/2 NC Single solenoid valve, 24V D.C coil with PG cable is DS245SR61-W
- b. The ordering no. for 3/2 NC Single solenoid valve, 24V D.C coil with Moulded cable is DS245SR61-W1

2. Solenoid valve + "Connectors with LED"

While ordering Solenoid operated valves with LED connectors, given below in the corresponding tables.



Example

The Ordering no for 3/2 NC Single solenoid valve (1/4"), 24V DC, connectors with LED of Transparent colour housing with Bipolar LED and varistor, Red colour LED with moulded cable: **DS245SR61-WT1R1**

Coil spare ordering no.

Coil (without connector)	Ordering no.		
Voltage	AC	DC	
220	AC23A	- NA -	
110	AC23B	DC24Q	
48	AC23D	DC24S	
24	AC23G	DC24W	
12	- NA -	DC24R	